

Floating Air® Pro Ductless Split Systems

MULTI ZONE WALL-MOUNTED HEAT PUMPS

PURCHASER	P.O. #	DATE
PROJECT	LOCATION	
ENGINEER	ARCHITECT	
SUBMITTED BY	FOR APPROVAL	FOR REFERENCE

ITEM	PLAN DESIGNATION	QUANTITY	COOLING BTU/H	VOLTAGE	FRIEDRICH MODEL

Features

- Precision Inverter® technology (variable speed compressor)
- Fast Pro® design for the fastest access for maintenance of any wall-mounted ductless system
- Soft start compressor
- **■** BLDC motor
- · High efficiency for low operating cost
- DiamonBlue Advanced Corrosion Protection[®]
- Auto Clean indoor coil
- Cooling/Heating/Fan/Auto mode
- Surge Cool/Heat
- Natural air flow
- Ultra quiet operation
- Auto restart
- 24-hour on/off timer
- ENERGY STAR® qualified model
- Hidden display (only visible during operation)

OPERATION IN EXTREME CONDITIONS

- Low ambient operation down to 14° F (Cooling mode)
- Low ambient operation down to -13° F (Heating mode)









Wi-Fi

Built-in Wi-Fi for control anytime, anywhere

- Easy to use FriedrichGo[™] app
- Control with smartphone
- Compatible with Amazon Alexa or Google Home



WIRELESS
REMOTE CONTROL



FPHMR18A3A, FPHMR24A3A



FPHMR36A3A



FPHMR42A3A

SPECIFICATIONS

PERFORMANCE RATINGS			Multi Zone	Wall-Mounted - He	eat Pumps	
		7k	9k	12k	18k	24k
INDOOR MODEL		FPHMW07A3B	FPHFW09A3B	FPHFW12A3B	FPHFW18A3B	FPHFW24A3B
SPECIFICATIONS						
CAPACITY COOLING (RATED)	Btu	7000	9000	12000	18000	24000
CAPACITY HEATING (RATED)	Btu	8500	9500	13000	19000	24200
MOISTURE REMOVAL	Pts/h	2.5	2.5	3.2	4.2	5.3
AIRFLOW	CFM	424/382/323/247	424/382/323/247	424/382/323/247	618/565/482/382	735/665/559/441
SOUND RATING (HIGH/MED/LOW)	dB-A	38/32/29	38/32/29	39/32/29	45/41/37	48/45/40
ELECTRICAL DATA						
POWER SOURCE	V-Hz-Phase	230/208~60-1	230/208~60-1	230/208~60-1	230/208~60-1	230/208~60-1
REFRIGERATION SYSTEM						
CONNECTIONS		Flare	Flare	Flare	Flare	Flare
LIQUID LINE O.D.	in	1/4	1/4	1/4	1/4	3/8
SUCTION LINE O.D.	in	3/8	3/8	3/8	1/2	5/8
DIMENSIONS & WEIGHT						
WxHxD	in		373/8"x 103/4"x 81/8"		48"x 12 ⁵ /8"x 9 ¹ /4"	48"x 12 ⁵ /8"x 9 ¹ /4"
NET WEIGHT	lbs	18.7	18.7	18.7	32	32
SHIPPING WEIGHT	lbs	24.3	24.3	24.3	37.5	37.5

PERFORMANCE RATINGS			Mul	ti Outdoor	
		18k	24k	36k	42K
OUTDOOR MODEL		FPHMR18A3A	FPHMR24A3A	FPHMR36A3A	FPHMR42A3A
SPECIFICATIONS					
POWER SOURCE		208~230/60/1	208~230/60/1	208~230/60/1	208~230/60/1
EST. YEARLY OPERATING COST	\$	\$90	\$172	\$259	\$277
RUNNING CURRENT COOLING RATED	А	6.5	8.7	11	17.5
RUNNING CURRENT HEATING RATED	А	7.3	8.7	13	17
POWER INPUT COOLING MIN. – RATED – MAX.	W	1440 (510~2610)	1920 (420~2640)	2520 (700~5000)	4020 (700~5000)
POWER INPUT HEATING MIN. – RATED – MAX.	W	1530 (450~3510)	1920 (420~4020)	3060 (600~6000)	3870 (600~6000)
POWER AND COMMUNICATION CABLE	No. x AWG	4 x 14AWG	4 x 14AWG	4 x 14AWG	4 x 14AWG
DIMENSIONS W x H x D	in	33 ⁷ /8 x 26 ³ /8 x 12 ¹ / ₄	37 ³ /8 x 33 x 13 ³ /8	37 ³ /8 x 41 ³ /8 x 13 ³ /8	37 ³ /8 x 41 ³ /8 x 13 ³ /8
NET WEIGHT	lbs	108	159	186	196
SHIPPING WEIGHT	lbs	119	170	216	225
REFRIGERATION SYSTEM					
REFRIGERANT		R410A	R410A	R410A	R410A
FACTORY PRECHARGE	OZ	63	81	106	120
FACTORY PRECHARGE	ft	50	75	100	125
LIQUID LINE O.D.	in	1/4	1/4	1/4	1/4
SUCTION LINE O.D.	in	3/8	3/8	3/8	3/8
MIN./MAX. LINE LENGTH (EACH)	ft	25/82	25/66	25/66	25/66
LINE LENGTH (TOTAL)	ft	164	197	197	262
MAX. HEIGHT DIFFERENCE	ft	49	49	49	49
SOUND PRESSURE LEVEL COOLING	dB	55	59	59	59
SOUND PRESSURE LEVEL HEATING	Α	55	59	59	59
OPERATING RANGE COOLING	°F DB	14~115	14~115	14~115	14~115
OPERATING RANGE HEATING	°F WB	-13~75	-13~75	-13~75	4-75
MINIMUM AMPACITY	Α	21A	25A	32A	35A
MAX. TD FUSE/BREAKER	А	30A	30A	50A	50A

Your operating costs will depend on your utility rates and use. The estimated operating cost is based on a electricity cost of \$.12 per kWh. For more information, visit www.ftc.gov/energy.

Due to continuing research in new energy-saving technology, specifications are subject to change without notice.





MULTI ZONE CONFIGURATION, AHRI RATINGS

Friedrich Model	AHRI Reference Number	Indoor Type	System Capacity	EER/ EER2	SEER/ SEER2	High Heat 47 °F	HSPF/ HSPF2	Low Heat 17°F
	205150429	Non-ducted Indoor Units	18000	12.5/12.5	22.0/21.0	18000	11.00/9.50	12200
FPHMR18A3A	205150428	Ducted Indoor Units	18000	11.5/11.5	19.0/19.0	18000	9.60/9.40	12200
FFMMKTOASA	205150430	Mixed Ducted and Non-ducted Indoor Units	18000	12.0./12.0	20.5/20.0	18000	10.30/9.45	12200
	204101246	Non-ducted Indoor Units	24000	12.5/12.5	22.0/22.0	24000	11.00/9.05	15400
FPHMR24A3A	204005731	Ducted Indoor Units	24000	12.1/2.1	21.0/21.0	24000	10.00/8.60	15400
FPHMRZ4A3A	203999079	Mixed Ducted and Non-ducted Indoor Units	24000	12.3/12.3	21.5/21.5	24000	10.50/8.83	15400
	204101247	Non-ducted Indoor Units	32000	12.5/12.5	21.0/21.0	36000	11.00/9.00	23200
FPHMR36A3A	203996910	Ducted Indoor Units	32000	12.0/12.0	19.5/19.5	36000	10.80/8.90	22600
FFNMKJOAJA	203999080	Mixed Ducted and Non-ducted Indoor Units	32000	12.25/12.25	20.25/20.25	36000	10.90/8.95	22600
	205141512	Non-ducted Indoor Units	42000	10.5/10.5	20.0/20.0	42000	10.00/8.95	24000
FPHMR42A3A	205141511	Ducted Indoor Units	41000	10.0/10.0	18.0/18.0	42000	9.50/8.80	24000
FF TIVIT 42A3A	205141513	Mixed Ducted and Non-ducted Indoor Units	41500	10.25/10.25	19.0/19.0	42000	9.75/8.88	24000

Select a combination of indoor units that does not exceed the maximum connected capacity, and is within the recommended parameters:

FPHMR18A3A 24,000 Btu MAX. CONNECTED CAPACITY DUAL ZONE ONLY

FOR (2) ZONES:
MINIMUM combination must
be 50% of nameplate capacity

Combinations SHOULD NOT: Exceed the maximum allowable total indoor unit connected capacity of 24,000 Btu. FPHMR24A3A 36,000 Btu MAX. CONNECTED CAPACITY TRI-ZONE MAX.

FOR (2) ZONES: MINIMUM combination must be 50% of nameplate capacity

FOR (3) ZONES:

Select any combination of (3) indoor units.

Combinations SHOULD NOT: Exceed the maximum allowable total indoor unit connected capacity of 36,000 Btu. FPHMR36A3A 48,000 Btu MAX. CONNECTED CAPACITY DUAL/TRI-ZONE/FOUR ZONE.

FOR (2) ZONES:

Select two (2) 18,000 Btu indoor units

FOR (3) ZONES:

Select any combination of (3) indoor units with no more than (2) 18,000 Btu indoor units plus (1) other indoor unit.

FOR (4) ZONES:

Select any combination of (4) indoor units.

Combinations SHOULD NOT: Exceed the maximum allowable total indoor unit connected capacity of 48,000 Btu. FPHMR42A3A 54,000 Btu MAX. CONNECTED CAPACITY TRI-ZONE/FOUR/FIVE ZONE WITH NO BRANCH BOXES

FOR (3) ZONES:

Select any combination of (3) indoor units with no more than (2) 18,000 Btu indoor units plus (1) other indoor unit.

FOR (4) ZONES:

Select any combination of (4) indoor units.

FOR (5) ZONES:

Select any combination of (5) indoor units.

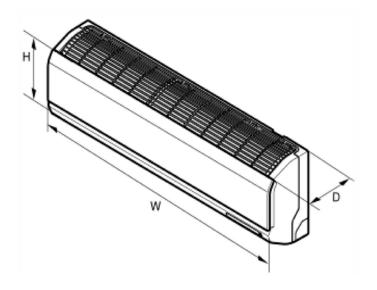
Combinations SHOULD NOT:

Exceed the maximum allowable total indoor unit connected capacity of 54,000 Btu.

DIMENSIONAL DRAWINGS

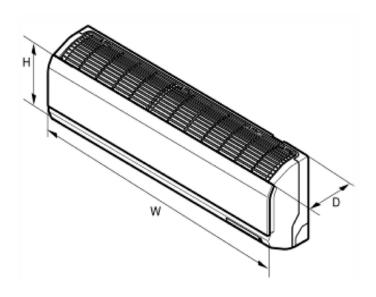
INDOOR UNIT / FPHMW07A3B, FPHMF09A3B, FPHMF12A3B

	W	Н	D
FPHMW07A3B FPHMF09A3B FPHMF12A3B	37 3/8"	10 ³ /4"	8 1/8"



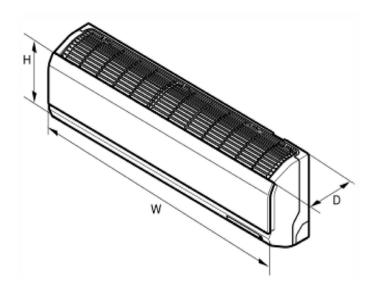
INDOOR UNIT / FPHMF18A3B

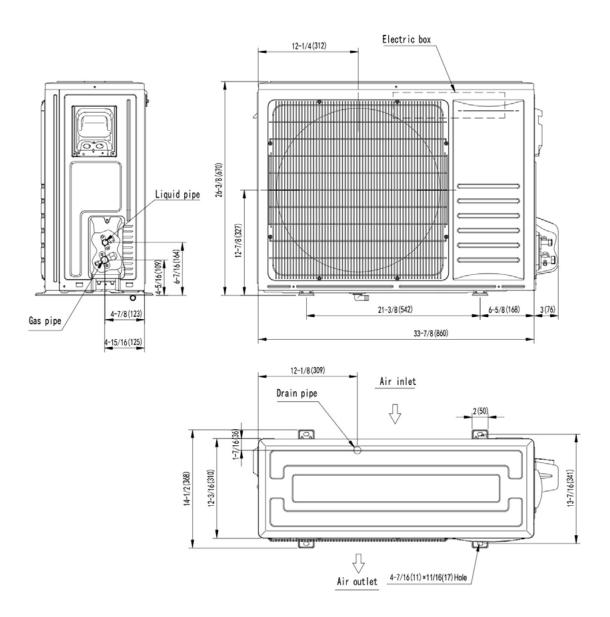
	W	Н	D
FPHFW24A3B	48"	12 ⁵ /8"	9 1/4"

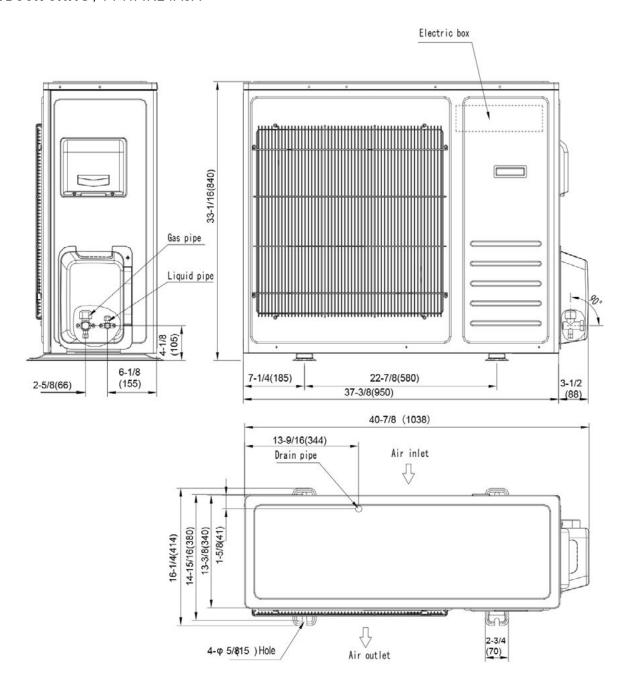


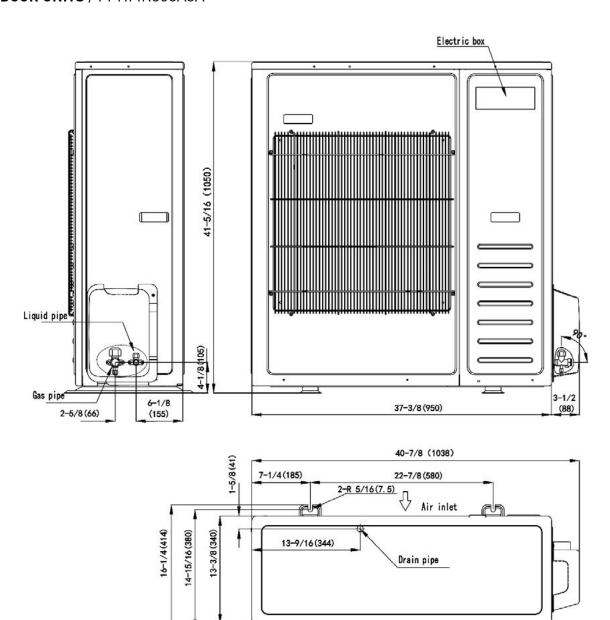
INDOOR UNIT / FPHMF24A3B

	W	Н	D
FPHSW24A3B	48"	12 ⁵ /8"	9 1/4"



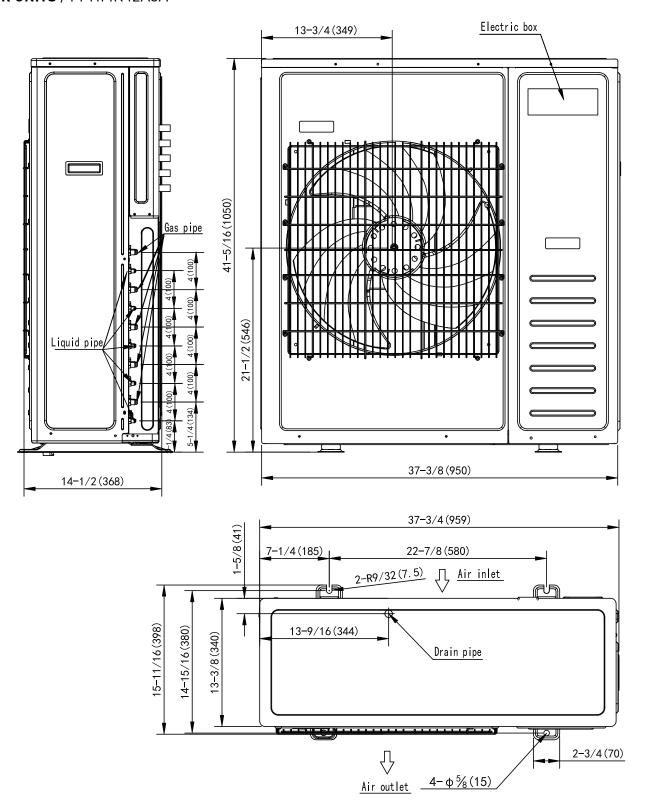






Π 4- Φ5/8(15) Hole

2-1/2 (65)



ACCESSORIES

REFRIGERATION LINE SETS (REQUIRED) OUTSIDE DIMENSIONS

Floating Air® Pro Multizone Outdoor					
SYSTEM MODEL	Liquid	Suction	15' Lineset Kit	35' Lineset Kit	
FPHMR18A3A	1/4	3/8	T32150	T32350	
FPHMR24A3A	1/4	3/8	T32150	T32350	
FPHMR36A3A	1/4	3/8	T32150	T32350	
FPHMR42AEA	1/4	3/8	T32150	T32350	

^{*}Insulated line sets are available for all Friedrich split systems in 15 ft. and 35 ft. lengths. Each line set is equipped with flare nuts on both ends. Both liquid and suction lines are insulated. Line sets can be joined together with field supplied double male connectors. Each system requires one line set for each indoor unit installed.

REFRIGERATION LINE SETS MIN./MAX. LENGTHS

Floating Air® Pro Outdoor					
SYSTEM MODEL	Min. (ft.)	Max. Each/Total (ft.)			
Floating Air® Pro Multi Zone Outdoor					
FPHMR18A3A	25	82/164			
FPHMR24A3A	25	66/197			
FPHMR36A3A	25	66/246			
FPHMR42A3A	25	66/246			

TORQUE WRENCH SETTINGS

Outside l	Diameter	Torque		
mm	inch	ft-lbs.	N⋅m	
6.35	1/4	13 – 18	17.6 – 24.5	
9.52	3/8	25 – 30	33.3 – 41.2	
12.7	1/2	40 – 47	53.9 – 64.7	
15.88	5/8	45 – 59	61.7 – 80.4	

WALL CONTROLLER



FPWC1 Optional wired wall controller

FreshAire IAQ READY

Introducing Friedrich FreshAire® IAQ.

Proven solutions that improve the health and quality of indoor air, and ease customer concerns about the air they breathe. Easy-to-install FreshAire IAQ accessories improve the health and quality of indoor air.

AIR PURIFICATION

FreshAire® Purifier APWM1

FreshAire Purifier by iWave® features needlepoint bi-polar ionization to address any mold, bacteria, virus, allergens, and VOC's that may be in your air stream to ensure delivery of healthy, clean, purified air. Optional accessory for all Friedrich wall-mounted ductless models.



ULTRAVIOLET LED

Friedrich UV UVL1

Germicidal UV light kits have been tested and certified for use on Friedrich products. The UV kit can be installed on the indoor coil and is designed to disinfect surfaces and the air as it cir culates through the ventilation system. UV light can kill airborne bacteria, viruses, mold, reduce maintenance costs and extend the life of an HVAC system. Optional accessory for all Friedrich wall-mounted ductless models.

